Update on Syphilis in Women and Congenital Syphilis

Julie Stoltey, MD MPH

Public Health Medical Officer
California Department of Public Health





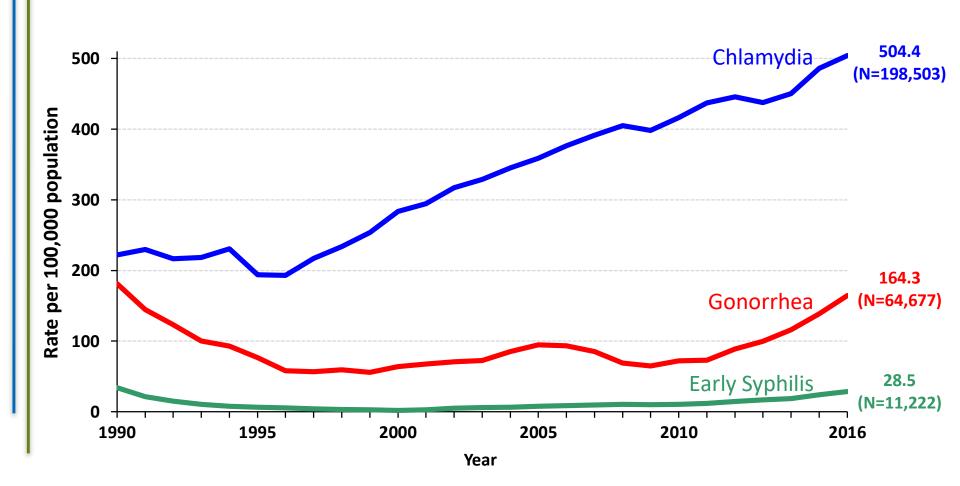
April 19, 2018

Overview

- Review the epidemiology of syphilis in women and congenital syphilis in California
- Describe clinical manifestations, screening recommendations, diagnostic approach, staging, and treatment of syphilis in women
- Describe characteristics of congenital syphilis cases in California
- Identify key resources for questions about the management of syphilis among pregnant women and infants

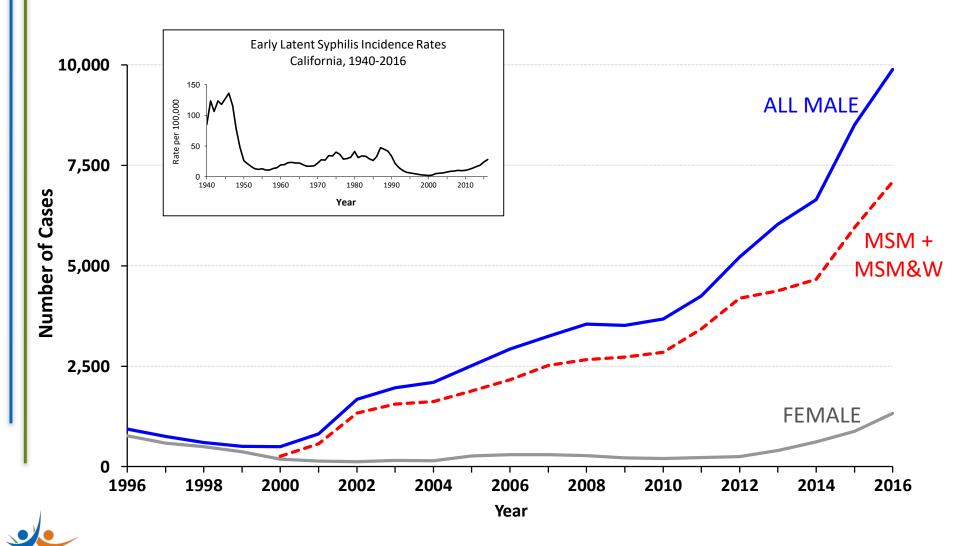


Chlamydia, Gonorrhea, and Early Syphilis California Incidence Rates, 1990–2016





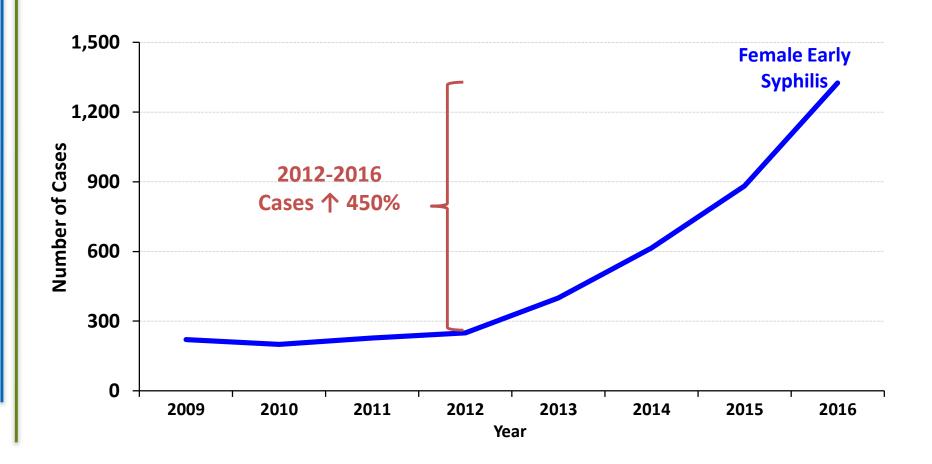
Early Syphilis*, Number of Cases by Gender & Gender of Sex Partners, California, 1996–2016



^{*} Includes primary, secondary, and early latent syphilis.

PublicHealth

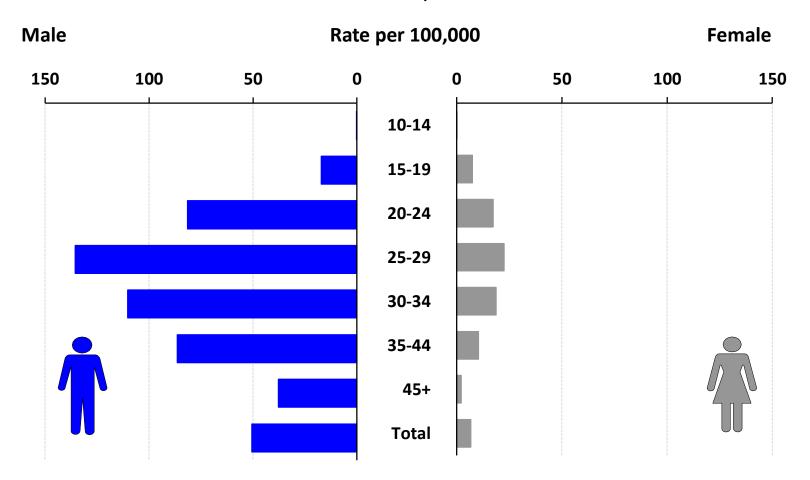
Female Early Syphilis* Cases California, 2009–2016





^{*} Includes primary, secondary, and early latent syphilis.

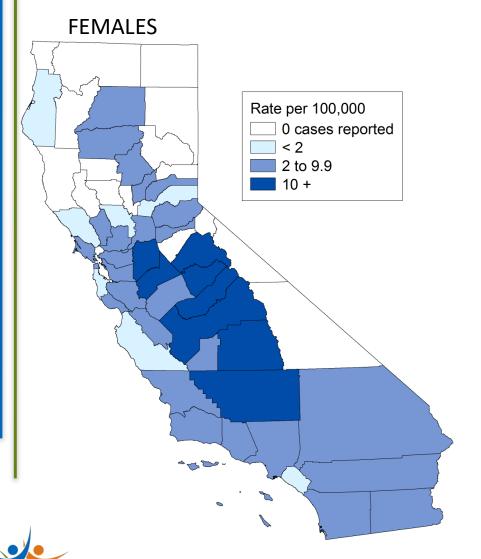
Early Syphilis* Incidence Rates by Gender and Age Group (in years) California, 2016

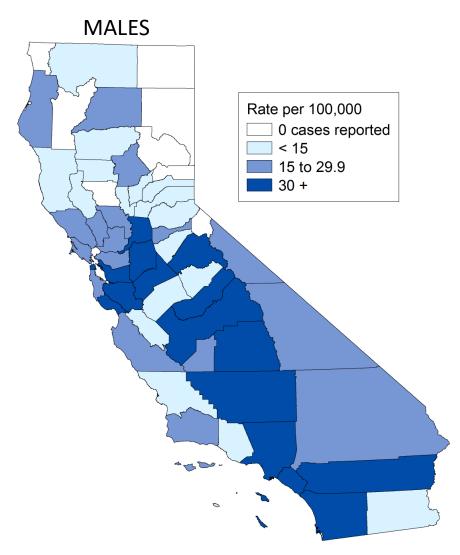




^{*} Includes primary, secondary, and early latent syphilis.

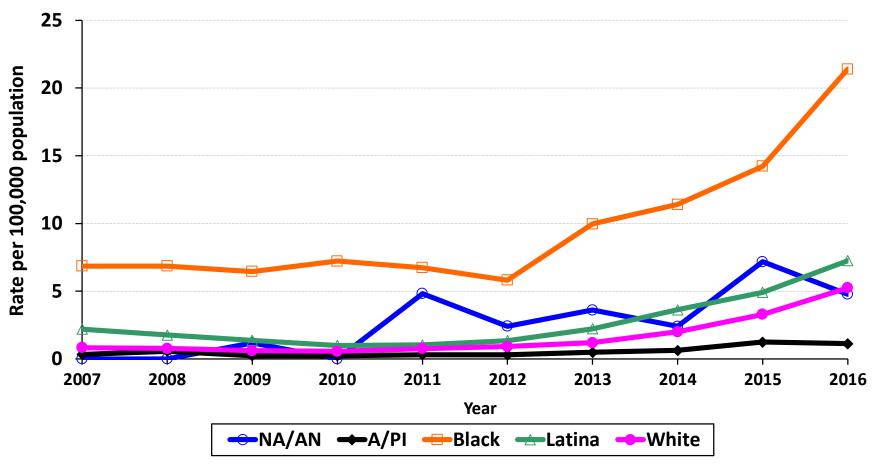
Early Syphilis*, Incidence Rates by County and Gender California, 2016

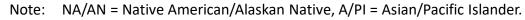




^{*} Includes primary, secondary, and early latent syphilis.

Early Syphilis* Incidence Rates for Females by Race/Ethnicity California, 2007–2016



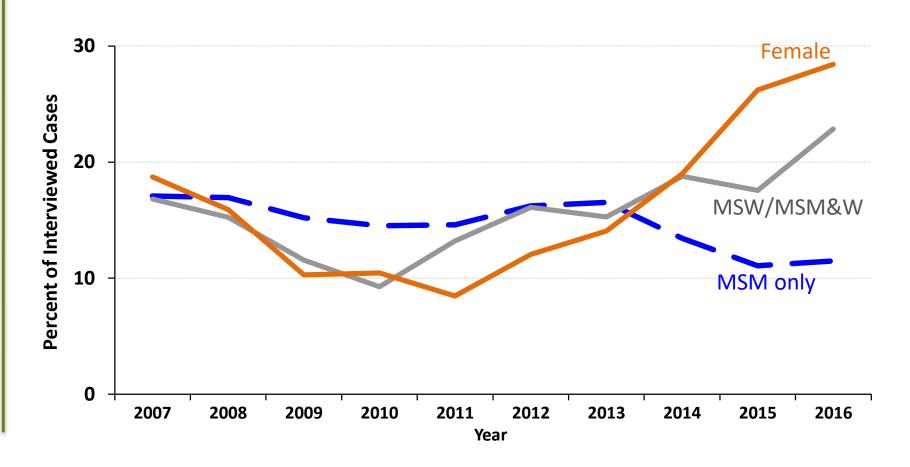


Race/ethnicity "Not Specified" ranged from 0% to 6.7% of cases for females in any given year.

* Includes primary, secondary, and early latent syphilis.



Percent of Interviewed Early Syphilis* Cases who Reported Methamphetamine Use, by Sexual Orientation, California, 2007–2016

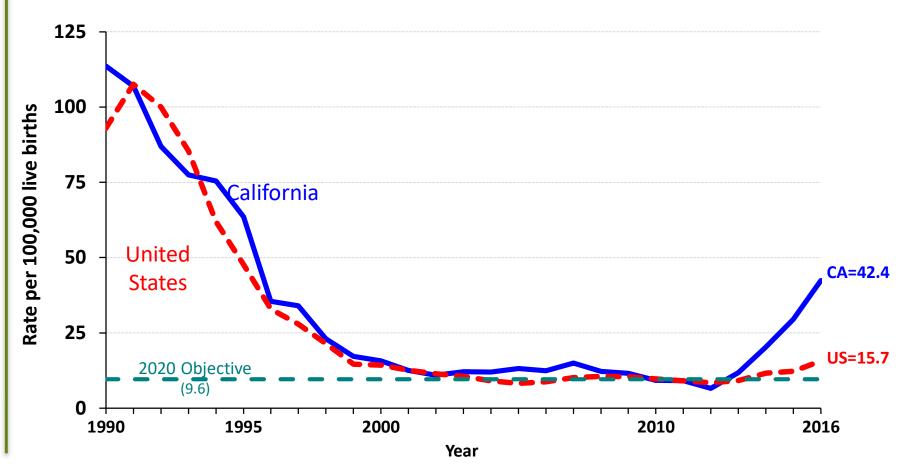




MSM=Men who have sex w/men, MSW=Men who have sex w/women, MSM&W=Men who have sex with men & women

* Includes primary, secondary, and early latent syphilis.

Congenital Syphilis, California versus United States Incidence Rates, 1990–2016





Note: The Modified Kaufman Criteria were used through 1989. The CDC Case

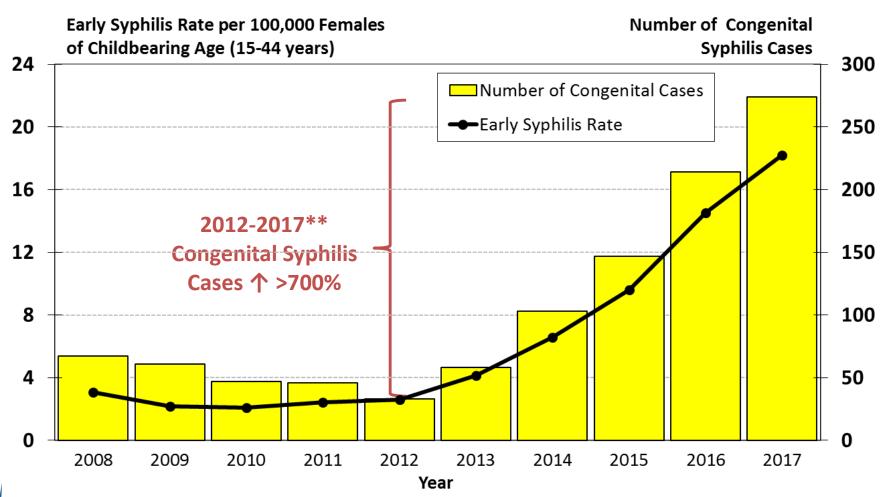
Definition (MMWR 1989; 48: 828) was used effective January 1, 1990.

California data prior to 1985 include all cases of congenital syphilis, regardless of age.

Congenital Syphilis — States With Highest Number of Cases and Highest Rates per 100,000 Live Births, 2016

ı	States with Highest Number of Cases:			States with Highest Rates:			
	Rank	State	2016 Cases	Rank	State	2016 Rate	
	1	California	206	1	Louisiana	74.4	
	2	Texas	71	2	California	41.0	
ı	3	Florida	59	3	Nevada	33.5	
ı	4	Louisiana	48	4	Florida	26.8	
ı	5	Georgia	21	5	Maryland	21.6	
ı	6	Illinois	California congenital syphilis			17.8	
ı	7	North Caroli		• •		17.3	
ı	8	Maryland	cases in the U.S. in 2016.			16.3	
	9	Arizona	15	9	Georgia	16.0	
•	10	New York	13	10	Arkansas	15.6	
	CPPH	Michigan	13	10	South Carolina	a 15.6	

Congenital Syphilis Cases versus Female Early Syphilis* Incidence Rates, California, 2008–2017**

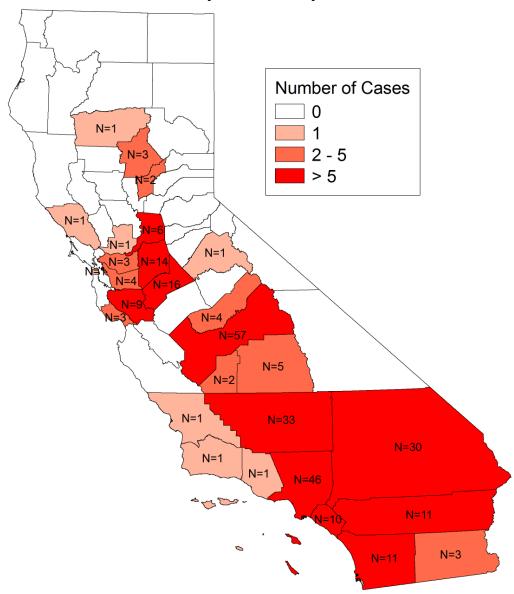


^{*} Includes primary, secondary, and early latent syphilis.



^{**} Provisional data; not for distribution.

Congenital Syphilis Number of Cases by County, California, 2017*





Syphilis 101

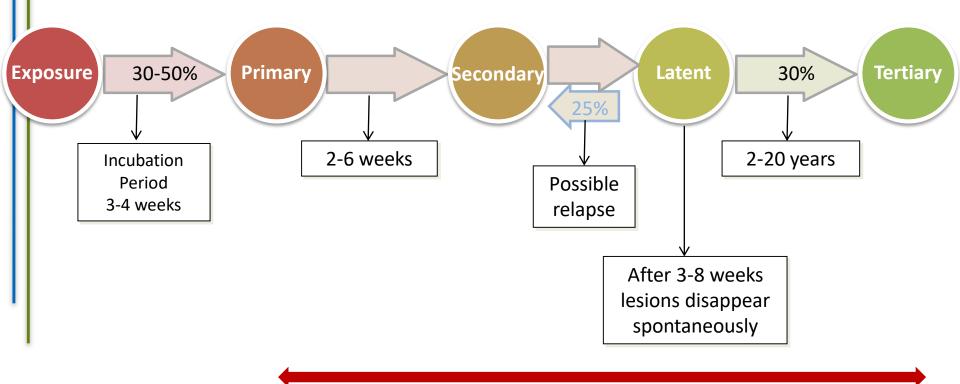
- Causative organism: Treponema pallidum, a spirochete bacterium
- Transmission:
 - Sexual (intimate skin-to-skin contact)
 - Vertical
 - Blood
- Causes systemic infection
- Characterized by episodes of active disease during which patients have signs/symptoms of infection, interrupted by periods of latent infection
 - Lab testing is required to diagnose patients
- Incubation period: 10-90 days



Prevention of congenital syphilis requires prevention/treatment of maternal syphilis




Syphilis Natural History





Neurosyphilis can occur at any stage

Primary Syphilis

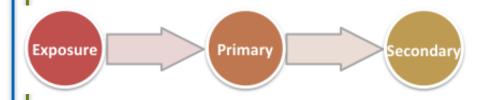


- Chancre (ulcer) appears 10-90 days after infection
 - Single, painless, indurated, clean-based lesion with rolled edges (textbook chancre)
 - More likely to be multiple lesions and persisting at the time of secondary syphilis in HIV-infected patients
 - Can go unrecognized
- Can have regional adenopathy (rubbery, bilateral, painless)





Secondary Syphilis



- Usually occurs 3-6 weeks after primary chancre
 - Rash (75-90%), involving palms/soles (60%)
 - Generalized lymphadenopathy (70-90%)
 - Constitutional symptoms (50-80%)
 - Mucous patches (5-30%)
 - Condyloma lata (5-25%)
 - Patchy alopecia (10-15%)
 - Symptoms of neurosyphilis (1-2%)
 - Less common: meningitis, hepatitis, arthritis, nephritis



Courtesy: Gregory Melcher, UC Davis Susan Philip, SF DPH & UCSF

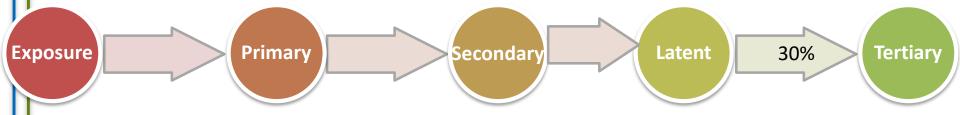
Latent Syphilis



- No symptoms
- Relapse possible in early latent
- Important to treat to:
 - Prevent complications
 - Prevent transmission from pregnant woman to fetus



Tertiary Syphilis



- Gummas (liver, bone, others)
- Cardiovascular (including aortitis)
- Tabes dorsalis
- General paresis



Source: CDC/NCHSTP/Division of STD prevention, STD Clinical Slides



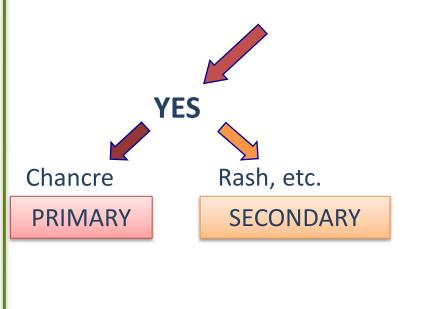
Neurosyphilis:

Can Occur at Any Stage of Syphilis

- All patients with syphilis should be evaluated for neurologic symptoms and signs
- Asymptomatic CNS invasion is common in early syphilis
 - Clinical significance of abnormal CSF findings in asymptomatic early syphilis is unclear
- Neurosyphilis
 - Early manifestations (months to years after infection)
 - Cranial nerve dysfunction, meningitis, stroke, altered mental status, hearing or vision changes
 - Late manifestations (10-30 years after infection)
 - Tabes dorsalis and general paresis
- Ocular syphilis and otosyphilis

Syphilis Staging Flowchart

SIGNS OR SYMPTOMS?





LATENT

ANY IN PAST YEAR?

- Negative syphilis serology
- Known contact to an early case
- Good history of typical signs/symptoms
- 4-fold increase in titer
- Only possible exposure was this year



EARLY LATENT (< 1 year)



NO

LATE LATENT or UNKNOWN
DURATION



Treatment is Based on Duration of Infection

PRIMARY, SECONDARY, and EARLY LATENT (< 1 year)



Benzathine penicillin G 2.4 million units IM in a single dose

DURATION



Benzathine Penicillin G 2.4 million units once per week for 3 weeks**

**In pregnancy, should adhere to 7 days between doses

Bicillin L-A is the trade name. DO NOT USE Bicillin C-R!



CDC 2015 STD Treatment Guidelines www.cdc.gov/std/treatment

Syphilis Treatment Alternatives for Penicillin Allergic Non-Pregnant Adults

Primary, Secondary, & Early Latent

- ❖ Doxycycline 100 mg po bid x 2 weeks
- ❖ Tetracycline 500 mg po qid x 2 weeks
- Ceftriaxone 1 g IV (or IM) qd x 10-14 d
- ❖ Azithromycin 2 g po in a single dose*

Late Latent

- ❖ Doxycycline 100 mg po bid x 4 weeks
- ❖ Tetracycline 500 mg po qid x 4 weeks

In pregnancy, benzathine penicillin is the only recommended therapy. No alternatives.



* Do NOT use azithromycin in MSM or pregnant women



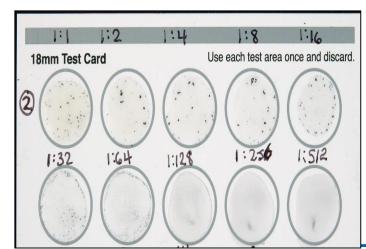
Who Should be Screened for Syphilis?

- Pregnant women at first prenatal visit
 - And again in the third trimester and at delivery (if at high risk, or residing in area with high syphilis morbidity)
- MSM, including those on PrEP
 - Annually, or more frequently, 3-6 months if at high risk (multiple, anonymous partners, meth use)
- Correctional settings
 - Universal screening based on local area or institutional incidence
- HIV-infected individuals (at least annually)
- STD clinics / Clients with other STDs



Diagnosing Syphilis

- Syphilis is diagnosed by:
 - Reviewing patient history
 - Assessing sexual risk
 - Conducting a physical exam
 - Interpreting serologic test results





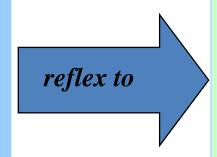


Syphilis Screening Paradigm

REVERSE SECULATION

Treponemal tests (e.g., EIA, CIA, MBIA)

- •TP-SPECIFIC ANTIBODIES
- QUALITATIVE
- USUALLY DETECTABLE FOR LIFE
 - REACTIVITY DECLINES
 WITH TIME



Non-treponemal tests (e.g., RPR, VDRL)

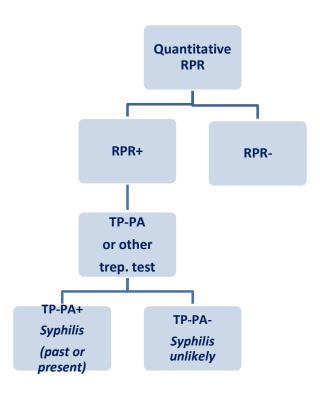
- NON-SPECIFIC ANTIBODIES TO LIPOIDAL ANTIGENS
- QUANTITATIVE
- REACTIVITY DECLINES WITH TIME



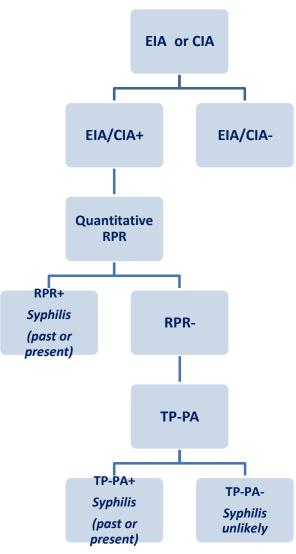
Need both types of serologic tests to make syphilis diagnosis; Use of only one type of test is insufficient.

Syphilis serologic screening algorithms

Traditional



Reverse sequence





Diagnostic Challenges

False negatives

- Early primary and late latent stages
 - Serology may be negative in up to 25% of primary syphilis cases
- Prozone reaction (RPR/VDRL)

Biologic False Positives

- Non-trep test positive with confirmatory Treponemal test negative
- Viral illnesses including HIV, recent immunizations, autoimmune and chronic diseases

Discordant serology

EIA or CIA + and RPR -









Use of Treponemal Immunoassays for Screening and Diagnosis of Syphilis

Guidance for Medical Providers and Laboratories in California

February 2016

CDPH has materials available online: std.ca.gov



Brief Clinical Overview of Congenital Syphilis





Early Congenital Syphilis (<age 2) Common Presentations and Physical Findings

- Asymptomatic presentations are common
 - ~2/3 infants born with CS are asymptomatic at birth <u>if</u> <u>untreated will develop symptoms</u>
- Bone abnormalities
- Enlargement of liver +/- jaundice
 - Hepatomegaly present in almost all infants with CS
- Skin rash
- Nasal discharge ("snuffles")
- Blood abnormalities
- Neurologic abnormalities
- Others



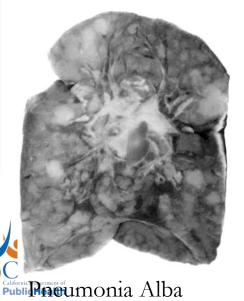
Early



Cutaneous lesion



Snuffles





Mucous patches

Courtesy CDC Public Health Image Library

Late Congenital Syphilis (>age 2) Physical Findings

- Hearing loss (puberty adulthood).
 - Can develop suddenly
- Interstitial keratitis (5 years old adulthood)
 - Inflammation of tissue of cornea, can lead to vision loss
- Bone or tooth abnormalities
- Neurologic abnormalities
- Gummas (granulomatous inflammatory response to spirochetes) in the skin or mucous membranes
- Others



Interstitial Keratitis





Hutchinson's Teeth



Permanent incisor teeth are narrow and notched.



Perforation of hard palate





Clutton's Joints



Syphilis in Pregnancy and Congenital Syphilis





Screening Recommendations – CDC

- All pregnant women should be screened for syphilis at the first prenatal visit
- Women who are at high risk for syphilis, live in areas of high syphilis morbidity, or are previously untested should be screened again both:
 - Early in the third trimester (approx 28 weeks GA)
 - At delivery

Penicillin treatment of pregnant women with syphilis is highly effective at preventing CS

Women who would benefit from additional syphilis testing in the <u>3rd trimester and at delivery</u> include those who:

- Have signs and symptoms of syphilis infection
- Live in areas with high rates of syphilis, particularly among females
- Were diagnosed with an STD during pregnancy
- Receive late or limited prenatal care
- Have partners that may have other partners, or partners with male partners
- Have history of incarceration
- Are involved with substance use or exchange sex for money, housing, or other resources

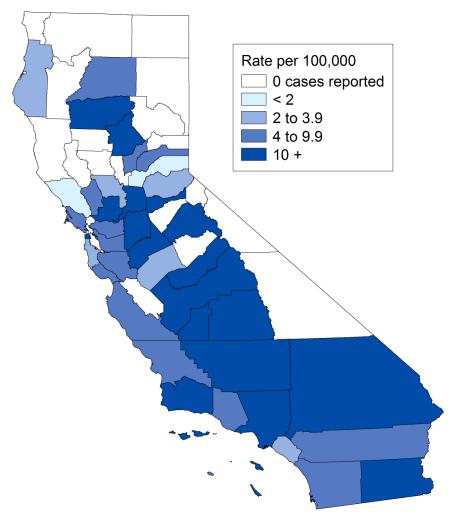
Routine risk assessment should be conducted throughout pregnancy to assess risk factors and inform the need for additional testing.



California Counties with Third Trimester
+/- Delivery Syphilis Screening
Recommendations for <u>All</u> Pregnant
Women, 6/2017



Early Syphilis* among
Females of Childbearing Age (15-44)
Incidence Rates by County,
California, 2016





CDC Screening Recommendations

- No infant should leave the hospital without the maternal serologic status having been determined at least once during pregnancy, and again at delivery if at risk.
 - If mother presents at delivery with no prenatal care,
 STAT RPR should be performed
 - If baby has congenital syphilis and is <u>asymptomatic</u>, there is still an opportunity to treat the infant to prevent further morbidity
- Any woman who delivers a stillborn infant should be tested for syphilis



Treatment of Syphilis in Pregnancy

- The only treatment of syphilis in pregnancy is penicillin. There are no alternatives.
- Pregnant women should be treated with the penicillin regimen appropriate for their stage of infection.
 - Some experts recommend a 2nd dose of benzathine penicillin G be given a week after the initial dose in early syphilis
- Pregnant women with penicillin allergy should be desensitized and treated with penicillin.



Highest risk of treatment failure occurs during early syphilis

Table 3. Success of Maternal Treatment to Prevent Congenital Syphilis by Stage of Infection

Stage	Success/Total treated	Percentage (95% CI)
Primary	27/27	100 (87.2, 100)
Secondary	71/75*	94.7 (86.9, 98.5)
Early latent	100/102	98 (93.1, 99.8)
Late latent	136/136	100 (97.3, 100)
Total	334/340	98.2 (96.2, 99.3)

CI = confidence interval.

Overall, maternal treatment is highly effective in the prevention of CS

Alexander JM, Sheffield JS, Sanchez PJ, et al.. Efficacy of treatment for syphilis in pregnancy. Obstet Gynecol 1999;93:5–8.



^{*} P = .03 compared with other groups, χ^2 .

Maternal treatment more likely to be successful when administered at earlier gestational age

Table 4. Success of Maternal Treatment in Preventing Congenital Syphilis by Gestational Age

Gestational age	Success/Total treated	Percentage (95% CI)
≤20 wk	152/153	99.4 (96.4, 100)
21-25 wk	51/51	100 (93.0, 100)
26-30 wk	58/59	98.3 (90.9, 100)
31-35 wk	44/46	95.6 (85.2, 99.5)
36-40 wk	26/28	92.9 (76.5, 99.1)
41-42 wk	3/3	100 (29.2, 100)
Total	334/340	98.2 (96.2, 99.3)

CI – confidence interval.

 $P = \text{not significant}, \chi^2$.

Alexander JM, Sheffield JS, Sanchez PJ, et al.. Efficacy of treatment for syphilis in pregnancy. Obstet Gynecol 1999;93:5–8.



Syphilis in Pregnancy: Management

- When syphilis is diagnosed during the second half of pregnancy, management should include an obstetric ultrasound
 - If hepatomegaly, ascites, hydrops, fetal anemia, or thickened placenta- greater risk of fetal treatment failure
- Women treated during second half of pregnancy are at risk for premature labor and/or fetal distress as part of Jarisch-Herxheimer reaction
 - Counsel to seek medical attention if symptoms
 - Concern for this complication should not delay treatment



Syphilis in Pregnancy:

Follow-up

- Titers at 28-32 weeks of gestation, delivery, and following recommendations for stage of disease
- Serologic titers can be checked monthly in high-risk women
- Clinical and serologic response should be appropriate for stage
 - Most women will deliver before serologic response to treatment can be assessed



What are common pathways that a women delivers a baby with CS?

Woman acquires syphilis **prior** to pregnancy

Not diagnosed, not tested

AND/OR

Not adequately treated

AND

SHE BECOMES PREGNANT

She acquires syphilis during pregnancy

Not diagnosed

(late to prenatal care or no prenatal care, early screen negative and not repeated, seroconverted after birth)

AND/OR Not treated

(treatment not ordered, lost to follow up)

OR

Late to treatment

(treatment initiated <30 days prior to delivery)

OR

Inadequate treatment

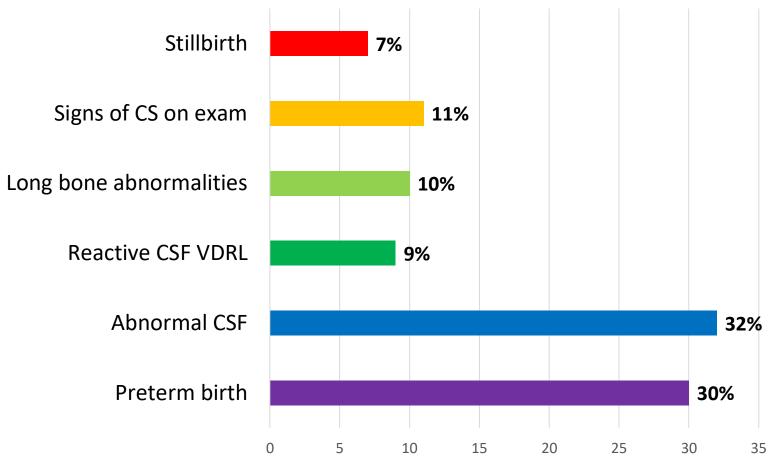
(wrong drug or dose, lack or delay in 2nd or 3rd shots for late latent syphilis)

RARELY, among those diagnosed and treated:

- Maternal treatment failure
- Fetal demise
- Permanent fetal damage prior to treatment



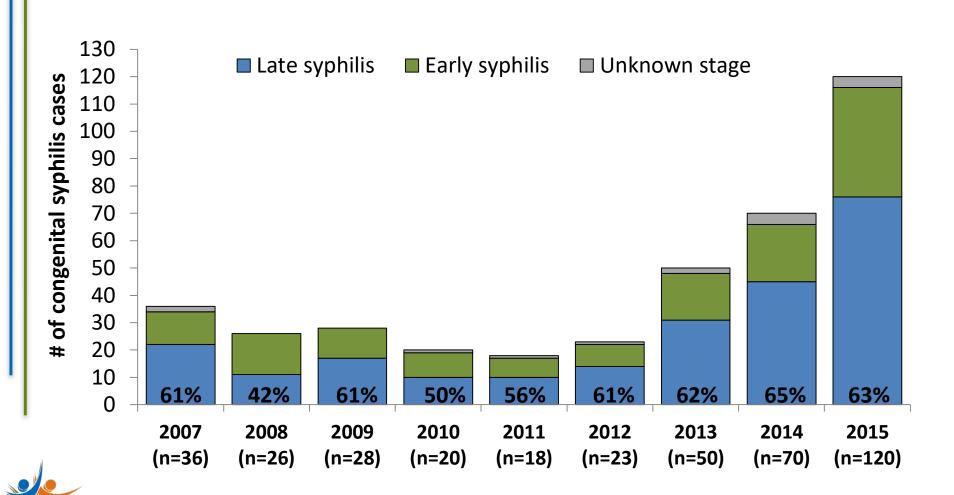
What do we know about the cases? California Project Area CS Cases 2007-2015: Infant Characteristics (n=391)





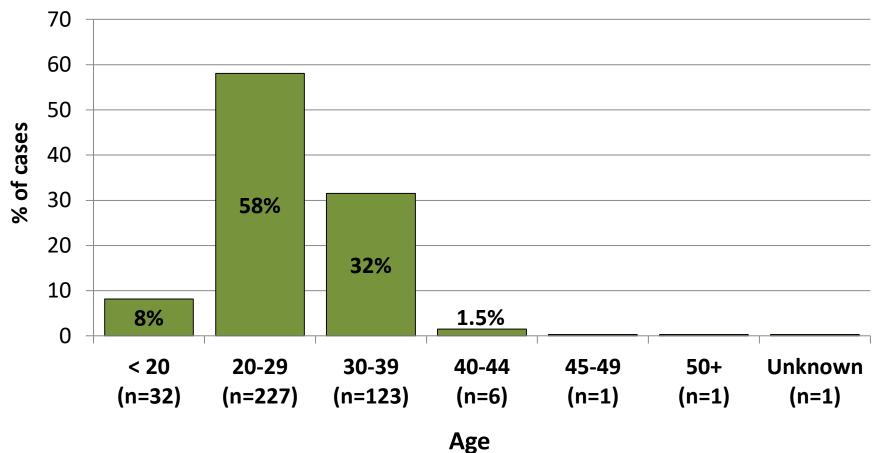
Credits: Stoltey, Ng

Number of congenital syphilis cases, by maternal stage: Majority of mothers had late syphilis





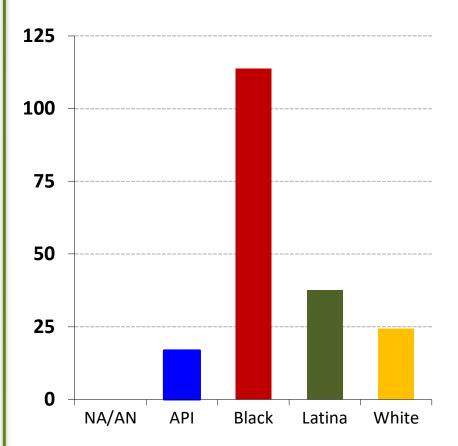
Percent of congenital syphilis cases, by maternal age at delivery: Majority of mothers were ages 20-29

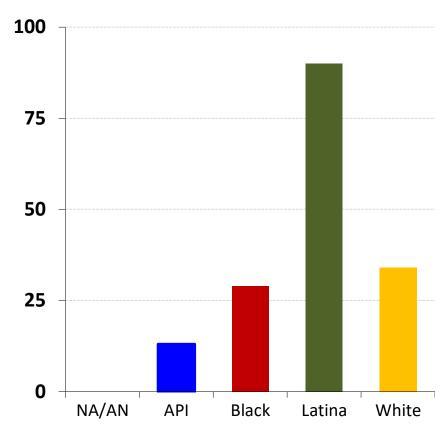




Congenital Syphilis

Incidence Rates per 100,000 (L) and Number of Cases (R) by Race/Ethnicity of Mother, California, 2016



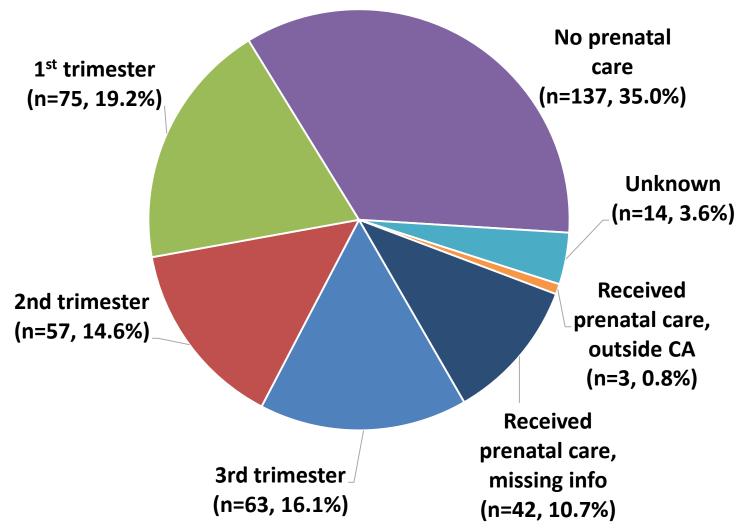


Incidence Rates

Number of Cases



When did mother initiate prenatal care? Over <u>half of mothers</u> initiated prenatal care only in 3rd trimester or not at all





Syphilis screening at first prenatal care visit

Among 199 mothers with documented first

prenatal visit:

Possible reasons for delay:

- Provider error
- Lab off-site
- Patient lost to followup and labs never drawn
- Surveillance data incomplete

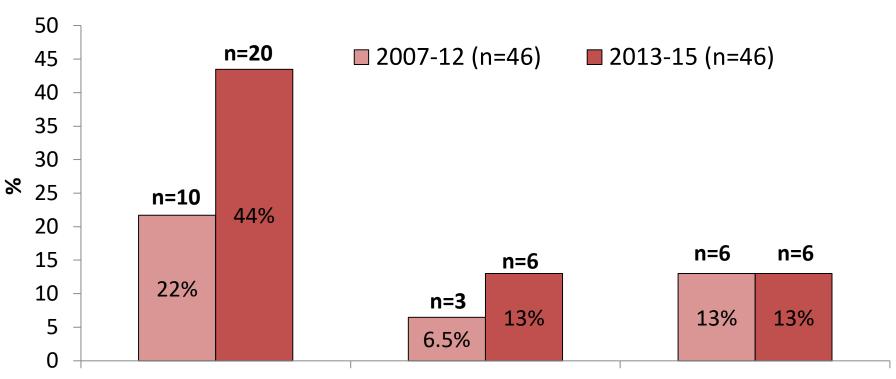
Delayed or not tested, **Tested within** n=80, 40% 7 days of first visit, n=119, 60%



Credits: Stoltey, Ng

Maternal risk characteristics for interviewed early syphilis cases (n=92)

70% (92 of 132) interviewed



Methamphetamine use Exchange of sex for money, Jail, juvenile hall, prison drugs

Risk in 12 months prior to diagnosis



Public Health Response: Points of Intervention to Prevent CS

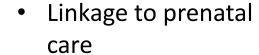
Prepregnancy

During pregnancy



Birth

- Screening/dx/tx
- Timely partner services
- Accessible highly effective contraception



- Screening/dx
- <u>Timely</u> treatment appropriate for stage
- <u>Timely</u> partner services
- Case management
- Prevent and detect new infection

Evaluation and treatment of baby



Evaluation of Infants Born to Mothers with Syphilis

- CDC STD Treatment Guidelines have detailed guidance on evaluation and treatment
- Treatment decisions based on:
 - Identification of syphilis in the mother
 - Adequate maternal treatment
 - Clinical, lab, x-ray evidence of syphilis in neonate
 - Comparison of maternal (at delivery) and neonatal nontreponemal titers (same test-preferably same lab)



Maternal non-trep and trep IgG antibodies can transfer via placenta thus complicating interpretation of neonate serologies

Evaluation of Infants (during first month of life) Born to Mothers with Syphilis

- All infants born to women with reactive syphilis serology should be evaluated with a quantitative nontreponemal test (do not use cord blood, which may be contaminated by mother's blood)
- Thorough physical exam for evidence of congenital syphilis
- Darkfield exam or PCR testing of suspicious lesions or body fluids (e.g., nasal discharge) and placenta



Scenario 1: "Proven or Highly Probable Congenital Syphilis"

- Abnormal physical exam consistent with congenital syphilis
 OR
- Serum VDRL/RPR titer that is 4-fold higher than maternal titer

OR

- Positive darkfield or PCR of lesions or body fluids (or placenta)
- > Full work-up and 10 days treatment recommended



"Full" Evaluation for Congenital Syphilis

- Careful physical exam
- CSF analysis for VDRL, cell count and protein
- CBC with differential
- Other tests as indicated, including:
 - X-rays (long bone and chest)
 - Liver function tests
 - Ophthalmologic exam
 - Neuroimaging
 - Auditory brainstem response



Scenario 2: "Possible Congenital Syphilis"

Normal physical exam, Nontrep Titer = or < 4-Fold Maternal Titer

AND

Maternal factors:

- Not treated, inadequately treated, or no documentation of treatment
 OR
- Treatment with erythromycin or other nonstandard regimen
 OR
- Maternal treatment less than 4 weeks prior to delivery

➤ Work-up/Rx:

- Complete evaluation if 10 days treatment not planned
- Complete evaluation not necessary if 10 days treatment given
- If complete evaluation is normal and infant follow-up certain, single dose benzathine PCN, 50,000 U/KG IM may be given



Scenario 3: "Congenital Syphilis Less Likely"

Normal physical exam, Nontrep Titer = or < 4-Fold Maternal Titer AND

Maternal factors:

- Treated during pregnancy, treatment was appropriate and administered > 4 weeks prior to delivery AND
- No evidence of reinfection or relapse

➤ Work-up/Rx:

 No evaluation needed, but <u>single dose benzathine PCN</u> 50,000 U/KG IM recommended



Scenario 4: "Congenital Syphilis Unlikely"

Normal physical exam, Nontrep Titer = or < 4-Fold Maternal Titer AND

Maternal factors:

- Treated adequately before pregnancy AND
- Low and stable nontrep titers before and during pregnancy and at delivery (VDRL < 1:2, RPR < 1:4)

➤ Work-up/Rx:

 No evaluation needed, no Rx required (but some experts would give single dose benzathine PCN 50,000 U/KG IM, particularly if follow-up uncertain)



Congenital Syphilis Treatment for Neonates

 Aqueous crystalline penicillin G 100,000-150,000 units/kg/d, given as 50,000 units/kg/dose IV q12 hours x 7 days, then q8 hours x 3 days (total 10 days)

OR

 Procaine penicillin G 50,000 units/kg/dose IM qd x 10 days (only for neonates) *current drug shortage

 Single dose (ONLY for scenario 2 w/normal work-up, scenario 3 and 4): Benzathine penicillin G 50,000 units/KG/dose IM in a single dose



Evaluation and treatment of infants and children >=1 month*

- CSF analysis
- CBC, differential
- Other tests as clinically indicated

Treatment:

Aqueous crystalline penicillin G 200,000-300,000 units/kg/day IV, administered as 50,000 units/kg IV q4-6 hours x 10 days

* See CDC STD Treatment Guidelines for full details



Congenital Syphilis: Follow-up

- Serologic testing (RPR) every 2-3 months (whether treatment given or not) until test becomes nonreactive
- Nontreponemal titer should decline by 3 months and be nonreactive by 6 months if treated adequately or uninfected (may take longer if treated after neonatal period)
- Re-evaluate and treat if:
 - Nontreponemal titer persistent at 6-12 months
- If initial CSF is abnormal, repeat at 6 months. If abnormal, retreat



Patient Education Materials

Protect Yourself and Your Baby from Syphilis

What is Congenital Syphilis?

Syphilis is a sexually transmitted disease (STD).

Congenital syphilis occurs when a pregnant woman with syphilis passes the infection to her unborn child.

This can cause serious problems like premature birth, low birth weight, birth defects and stillbirth.

What are Symptoms of Syphilis?

Most people with syphilis have symptoms such as a sore or rash. Even if they do, they may not notice

The only way to know for sure is to get tested!

Getting tested for syphilis is part of routine prenatal care.

Who Should Get Tested?

If you are pregnant or might get pregnant, it is important to get routine prenatal care.

Getting tested for syphilis and other STDs is part of routine prenatal care.

Pregnant women should get syphilis testing at the first prenatal visit.

Be sure to get your syphilis test results and follow any medical advice at that time.

These clinics offer FREE or LOW-COST STD testing and treatment and pregnancy planning services.

Street Address

Clinic Name5

Clinic Name6

Street Address

Street Address

Phone: xxx.xxx.xxxx

Clinic hours (M-F, xx-xx)

Phone: xxx.xxx.xxxx

Clinic hours (M-F, xx-xx)

Clinic Name1

Street Address Phone: xxx.xxx.xxxx

Clinic hours (M-F, xx-xx) Clinic Name2

Street Address

Phone: xxx.xxx.xxxx Clinic hours (M-F, xx-xx)

Clinic Name3 Street Address

Phone: xxx.xxx.xxxx

Phone: xxx.xxx.xxxx Clinic hours (M-F, xx-xx) Clinic hours (M-F, xx-xx)

For a complete list of free or low-cost clinics near you, visit https://gettested.cdc.gov/ or call Public Health at xxx-xxx-xxxx.

Health Department



Protecting Yourself and **Your Baby** from Syphilis



Get Yourself Tested!

You can get syphilis and other STDs more than

If you need to get tested or would like more information on protecting yourself and your baby, talk to your health care provider, or visit a local clinic.

These clinics offer FREE or LOW-COST STD testing and treatment and pregnancy planning services.

Clinic Name1 Street Address

City Phone: xxx.xxx.xxxx Clinic Hours (M-F, xx-xx)

Clinic Name2 Street Address

Phone: xxx.xxx.xxxx Clinic Hours (M-F, xx-xx)

Clinic Name3 Street Address

City Phone: xxx.xxx.xxxx Clinic Hours (M-F, xx-xx) Clinic Name4 Street Address

City Phone: xxx.xxx.xxxx Clinic Hours (M-F, xx-xx)

Clinic Name5 Street Address

Phone: xxx.xxx.xxxx Clinic Hours (M-F. xx-xx)

Clinic Name6 Street Address

Phone: xxx.xxx.xxxx Clinic Hours (M-F, xx-xx)

For a list of free or low-cost clinics near you, go to https://gettested.cdc.gov/ or call Public Health at xxx-xxx-xxxx.

> County Public Health logo here



is part of routine prenatal care.

Pregnant women should get tested for syphilis at the first prenatal visit.

Be sure to get your syphilis test results and follow any medical advice at that time.

How is Syphilis Treated?

vphilis can be cured, even during pregnancy. roper treatment will help prevent your baby om becoming infected.

e sure to inform your sex partner(s) because nev will need to be tested and treated too. This vill help them stay healthy, avoid infecting thers and avoid reinfecting you.



The clinics listed on the front of this brochure offer FREE or LOW-COST STD testing and treatment and pregnancy planning services.

If you would like to customize and distribute within your LHJ, contact Ashley Dockter at

ashley.dockter@cdph.ca.gov

Update for Health Care Providers



CONCERNING INCREASES IN SYPHILIS IN WOMEN AND CONGENITAL SYPHILIS:

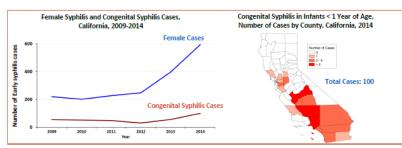


AN UPDATE FOR CALIFORNIA HEALTH CARE PROVIDERS

THE PROBLEM: INCREASING CONGENITAL SYPHILIS IN CALIFORNIA

California has had a concerning increase in syphilis among women over the past two years. This has been accompanied by a tripling of congenital syphilis cases from 2012 to 2014. In 2014, most female early syphilis cases and congenital syphilis cases in California were reported from the Central Valley and Los Angeles County. 1 Most women who gave birth to babies with congenital syphilis received prenatal care late in pregnancy or not at all.

This increase in numbers of congenital syphilis cases in California is an important public health problem requiring immediate attention from medical providers caring for pregnant women and women of reproductive age.



WHAT IS CONGENITAL SYPHILIS?

Congenital syphilis occurs when syphilis is transmitted from an infected mother to her fetus during pregnancy. It is a potentially devastating disease that can cause severe illness in babies including premature birth, low birth weight, birth defects, blindness and hearing loss. It can also lead to stillbirth and infant death.2

CONGENITAL SYPHILIS CAN BE PREVENTED!

Congenital syphilis can be prevented with early detection and timely and effective treatment of syphilis in pregnant women and women who could become pregnant. Preconception and interconception care should include screening for HIV and sexually transmitted diseases (STDs), including syphilis, in women at risk, in addition to access to highly effective contraception.

PRENATAL SCREENING: IT'S THE LAW!

All pregnant women should receive routine prenatal care which includes syphilis testing. In California, it is required by law that pregnant women get tested for syphilis at their first prenatal visit.3

Syphilis testing should be repeated during the third trimester (28-32 weeks gestational age) and at delivery in women who are at high risk for syphilis or live in areas with high rates of syphilis, 4 particularly among females. Routine risk assessment should be conducted throughout pregnancy to assess the risk factors highlighted in the box on page 2; this should inform the need for additional testing.

Infants should not be discharged from the hospital unless the syphilis serologic status of the mother has been determined at least once during pregnancy and, for at-risk women, again at delivery.

- 1. California Department of Public Health (CDPH) Sexually Transmitted Diseases Control Branch Congenital Syphilis Prevention Guidance http://www.cdph.ca.gov/
- 2. Centers for Disease Control and Prevention Syphilis Fact Sheet http://www.cdc.eov/std/syphilis/stdfact-
- 4. Centers for Disease Control and Prevention 2015 Treatment Guidelines for Syphilis in Pregnancy http://www.cdc.gov/std/tg201

Version 1 (August 11, 2015)

OMEN WHO WOULD BENEFIT FROM ADDITIONAL SYPHILIS STING IN THE THIRD TRIMESTER (28-32 WEEKS) AND AT LIVERY INCLUDE THOSE WHO:

Have signs and symptoms of syphilis infection.

Live in areas with high rates of syphilis, particularly among females. Receive late or limited prenatal care.

Did not get tested in the first or second trimester.

Have partners that may have other partners, or partners with male partners. Are involved with substance use or exchange sex for money, housing, or other resources.

COMMON MISTAKES

Not reporting syphilis cases to local health departments within

Not strictly adhering to treatment guidelines for pregnant women with syphilis.

Not properly conducting routine risk assessment throughout pregnancy to determine need for

AGNOSING SYPHILIS

hilis is diagnosed by reviewing patient history, taking a sexual risk assessment, physical exam, and blood tests. king the diagnosis of syphilis requires interpretation of both treponemal and non-treponemal serology tests results. guidance on interpreting syphilis test results, refer to the CDPH screening and diagnostic guide listed in the ources for Health Care Providers section.

PHILIS TREATMENT

atment for a pregnant woman is based on the stage of her infection. To prevent adverse pregnancy outcomes, sicians should treat patients as soon as possible. 5 Treating a pregnant woman infected with syphilis also treats her

Treatment for Early Syphilis (determined to be less than one year's duration)

nzathine penicillin G 2.4 million units by intramuscular injection in a single dose

Treatment for Late Latent Syphilis or Unknown Duration

Benzathine penicillin G 2.4 million units by intramuscular injection every 7 days for 3 weeks (7.2 million units total)

regnancy, penicillin is the only recommended therapy. Pregnant women with penicillin allergies should be ensitized and treated with penicillin.⁷ There are no alternatives.

OR

pregnant women, benzathine penicillin doses for treatment of late latent syphilis must be administered at 7-day rvals; if a dose is missed or late, the entire series must be restarted.

ARTNER TREATMENT AND THE ROLE OF LOCAL HEALTH DEPARTMENTS

ause sex with an untreated partner can cause re-infection, it is especially important to ensure that the partner(s) eive treatment and to inform pregnant women about the risk to their infants if they have sex with an untreated tner. Local health departments are key collaborators in the prevention of congenital syphilis, and can assist with

ifornia law requires that all syphilis infections be reported to the local health department where the patient ides within 24 hours of diagnosis. Contact information for local health department staff working on syphilis ention and reporting can be found here: http://www.cdph.ca.gov/HealthInfo/Documents/

ESOURCES FOR HEALTH CARE PROVIDERS

ters for Disease Control and Prevention: http://www.cdc.gov/std/syphilis

fornia Department of Public Health (CDPH): http://www.cdph.ca.gov/programs/std

H, Use of Treponemal Immunoassays for Screening and Diagnosis of Syphilis <u>http://www.cdph.ca.gov/</u> sforms/Guidelines/Documents/Treponemal Immunoassays for Syphilis Screening and Diagnosis.pdf

C 2015 STD Treatment Guidelines Syphilis During Pregnancy http://w Santis, M., De Luca, C., Mappa, I., Spagnuolo, T., Licameli, A., Straface, G., & Scambia, G. (2012). Syphilis infection during pregnancy: Fetal risks and clinical gement. Infectious Diseases in Obstetrics and Gynecology, 2012.

Version 1 (August 11, 2015)





Public Health Administration

Trudy Raymundo
Director

Corwin Porter Assistant Director

Maxwell Ohikhuare, M.D. Health Officer

Health Advisory on Congenital Syphilis Prevention

To: San Bernardino County Providers and Hospital Maternity Personnel:

The California Department of Public Health continues to report statewide increases of syphilis among women of childbearing age (12-44 years) as well as congenital syphilis resulting from non/inadequate treatment.

San Bernardino County has been disproportionality impacted by congenital syphilis with the number of reported cases increasing by 400% from 2014 to 2016.

Prevention of Congenital Syphilis is an urgent Public Health matter.

With early diagnosis and treatment of pregnant women, congenital syphilis and its complications can be prevented.

Recommendations for all Clinicians:

- Screen all pregnant women for syphilis at the first prenatal visit with RPR and TPPA.
- 2. Conduct an additional syphilis screening in the third trimester of pregnancy at 28-32 weeks.
- Test any woman who delivers a stillborn infant for syphilis.

CDC Call to Action

Let's Work Together to Stem the Tide of Rising Syphilis in the United States

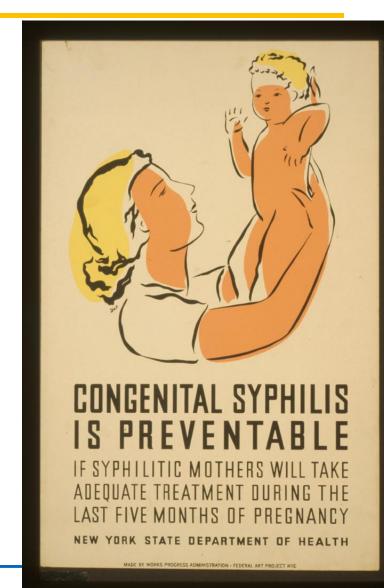




Take-Home Points: Congenital Syphilis in California

- Female syphilis and congenital syphilis cases are increasing in California.
- Most congenital syphilis cases <u>can</u> and <u>should</u> be prevented.
- Test all pregnant women for syphilis.
- Treat syphilis as soon as possible contact
 health department if challenges obtaining penicillin G and
 for assistance treating partners.
- Confirm syphilis testing at delivery.
- Ensure exposed infants are evaluated and treated according to guidelines.
- Follow infants until RPRs become nonreactive.
- Report syphilis to local health department within 24 hours.

Use stdccn.org for management questions.



Hepatitis C

- Rates of hepatitis C are increasing among women of childbearing age in California
- Test pregnant women for hepatitis C if at risk
 - HIV+; ever injected drugs, even once many years ago
- Vertical transmission risk of HCV: 5% HCV+; 15-20% if HIV+/HCV+
- Currently no prophylaxis to prevent MTCT
 - Treat BEFORE pregnancy; HCV treatment not currently recommended during pregnancy
- "Perinatal hepatitis C" (hepatitis C in an infant ages 2-36 months) reportable to public health as of January 2018
- Curative HCV direct-acting antiviral treatments FDA approved for persons 12 years of age and older



Clinical Guidelines and Consultation



www.cdc.gov/std/treatment/





STD Clinical Consultation Network

stdccn.org





CDC STD Treatment Guidelines
App
Available now, free
Search for 'STD TX'



Thanks!

juliet.stoltey@cdph.ca.gov

Follow-up and Serologic Response

- Follow-up titers should be compared to the nontreponemal titer obtained on day of treatment
 - Compare same test type, preferably same lab
- Primary and Secondary Syphilis
 - Examine at ~1 week to confirm improvement of symptoms
 - HIV-: Repeat titers at 6 and 12 months; expect fourfold decrease in serology in 6-12 months
 - HIV+ : Repeat titers at 3, 6, 9, 12, 24 months
- Latent Syphilis
 - HIV-: Repeat titers at 6, 12, and 24 months; expect fourfold decrease in serology in 12-24 months (if titer initially >1:16)
 - HIV+: Repeat titers at 6, 12, 18, 24 months

